Weekly Report

On Epidemic – Prone Diseases, Deaths and Public Health Events

Week Number 9 of 2012 (Week Ending 04-03-12)

COMPLETENESS AND TIMELINESS

National completeness reported for Week Number 9 decreased from 73% to 72% whilst timeliness decreased from 74% to 67%. All provinces and Central Hospitals reported except United Bulawayo Hospitals.

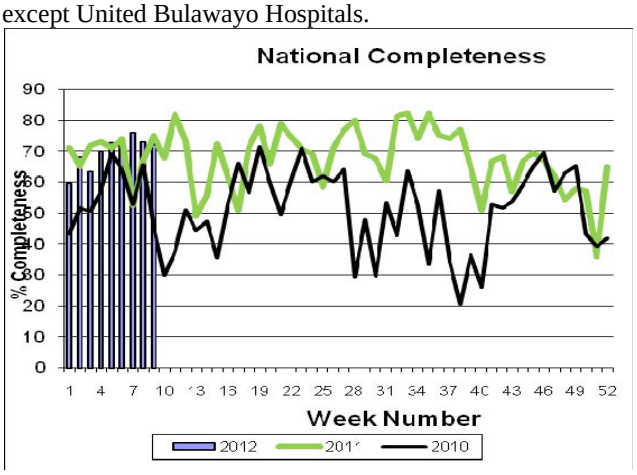

CHOLERA

No new cholera cases were reported since week 23 of 2011.

TYPHOID

Two hundred and twelve new suspected typhoid cases were reported this week. The cases were reported from Harare (191), Bindura district (18) Mashonaland Central province and Chegutu District (3) Mashonaland West province. The cumulative figures for typhoid are 3 456 suspected cases, 34 confirmed cases and 1 death (CFR 0.03%) since October 2011.

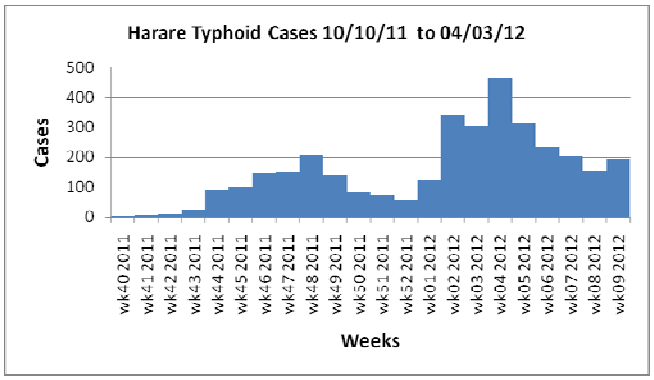

COMMON DIARRHOEA

The total diarrhoea cases reported this week are 8 506 cases and 2 deaths. Of the reported cases 4 064 (47.8%) and One death were reported from children under five years of age. The deaths were reported from Chitungwiza Central Hospital (1) and Parirenyatwa Group of Hospitals (1). The provinces which reported the highest number of diarrhoea cases are Mashonaland Central (1 286) and Mashonaland East (1 093). The cumulative figure for common diarrhoea is 72 452 and 44 deaths (CFR 0.06%).

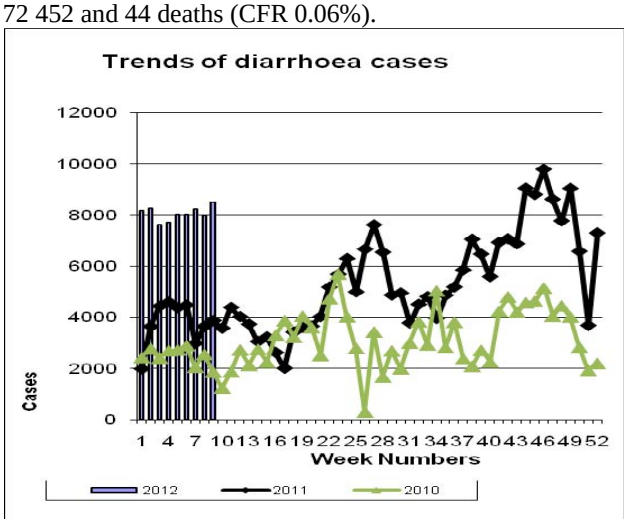

DYSENTERY

Clinical dysentery cases reported this week are 761. Of the reported cases 206 (27.1%) and one death were from the under five years of age. The death was reported from Chitungwiza Central Hospital. The provinces which reported the highest number of dysentery cases are Mashonaland Central (140) and Mashonaland West (125). The cumulative figure for dysentery is 7 450 and 5 deaths (CFR 0.07%).

MALARIA

A total of 9 385 malaria cases and 9 deaths were reported this week. Of the cases reported 1 545 cases (16.5%) and 3 deaths were from the under five years of age. The deaths were reported from Nyanga district(1) Manicaland province, Mt Darwin district(2), Mazowe district(1) Mashonaland Central province, Binga district(1) Matebeleland North province, Mwenezi district(1) Masvingo province, Harare Central Hospital(2), and Parirenyatwa Group of Hospitals(1).The provinces which reported the highest number of malaria cases were Manicaland (4 656) and Mashonaland Central (1 601). The cumulative figure for malaria is 66 572 and 49 deaths (CFR0.07%).

This document is only for use of individuals or entity to whom it is addressed to. Quoting or reproducing it by retyping, photocopying, scanning or printing and distributing it through e-mail or otherwise to unauthorized recipient(s) without the consent of the Permanent Secretary for health and Child Welfare is STRICTLY prohibited.

All provinces are being reminded to investigate all malaria deaths

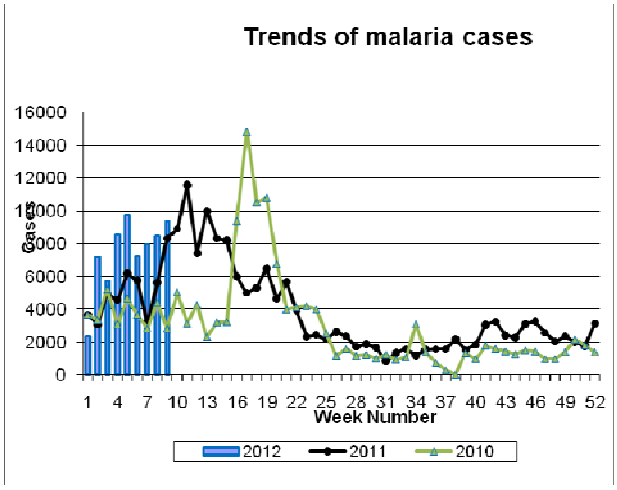

ANTHRAX

No suspected cases of anthrax were reported this week. The cumulative figure for anthrax is 10.

DOG BITES

A total of 329 cases of dog bites were reported this week. Of these 12 cases were inflicted by vaccinated dogs. Vaccination status of 317 dogs is unknown. The provinces which reported the highest number of dog bites were Midlands (63) and Masvingo (51). The cumulative figure for dog bites is 2 937.

RABIES

No suspected rabies cases were reported this week. The cumulative figure for rabies is 1 case and 2 deaths.

SNAKE BITES

A total of 77 cases of snake bites and no death were reported this week. The cumulative figure for snake bites is 813 and 3 deaths.

PLAGUE

No suspected cases of plague were reported.

INFLUENZA

A total of 3 247 influenza cases were reported this week. The cumulative figure for influenza is 18 603 and no death.

PANDEMIC INFLUENZA A (H1N1)

No cases of Pandemic Influenza A (H1N1) were reported since week 44 of 2010.

MEASLES

A total of 5 suspected cases of measles were reported this week through the Weekly Disease Surveillance System (WDSS). The cumulative figure for suspected measles is 98 and no death.

No cases of suspected measles were reported through the Case Based Surveillance System (CBSS). The cumulative figures for suspected measles are 45. Cumulative confirmed rubella is 6.

AFP/Poliomyelitis

No suspected cases of AFP were reported this week through the (WDSS).

No suspected cases of AFP were reported this week through the Case Based Surveillance System (CBSS). The cumulative figure for AFP is 20.

NNT

No suspected cases of NNT were reported through the (WDSS) and (CBSS).

MENINGOCOCCAL MENINGITIS

No suspected cases of meningococcal meningitis were reported this week. The cumulative figure is 1.

This document is only for use of individuals or entity to whom it is addressed to. Quoting or reproducing it by retyping, photocopying, scanning or printing and distributing it through e-mail or otherwise to unauthorized recipient(s) without the consent of the Permanent Secretary for health and Child Welfare is STRICTLY prohibited.

WEEKLY DISEASE SURVEILLANCE TABLE FOR WEEK 7 ENDING 19-02-2012

	Expected	Submitted	Diarrhoea<5 Cases	Diarrhoea<5 Deaths	Diarrhoea>5 Cases	Diarrhoea>5 Deaths	Dysentery	C. Malaria <5cases	C. Malaria <5 deaths	C. Malaria >5cases	C. Malaria >5 deaths	Measles	AFP	NNT	Dog bites	Snake Bites	Rabies	Cholera	Anthrax	Typhoid	Plague	influenza	completeness
Chikomba	32	22	45	0	50	0	1	0	0	4	0	0	0	0	2	0	0	0	0	0	0	0	
Goromonzi	26	0	-	-	-	-	-	-	-	-	-	-	-	-	-	-	-	-	-	-	-	-	
Hwedza	14	10	34	0	35	0	9	0	0	2	0	1	0	0	5	0	0	0	0	0	0	0	
Mudzi	22	15	75	0	97	0	18	25	0	263	0	0	0	0	5	0	0	0	0	0	0	0	
Murehwa	29	0	-0-	-	-	-	-	-	-	-	-	-	-	-	-	-	-	-	-	-	-	-	
Mutoko	26	23	76	0	98	0	10	93	0	791	0	0	0	0	4	0	0	0	0	0	0	0	
UMP	19	17	83	0	68	0	25	0	0	69	0	1	0	0	6	3	0	0	0	0	0	0	
Marondera Urban	5	5	82	0	34	0	2	2	0	7	0	0	0	0	5	0	0	0	0	0	0	0	
Marondera	17	15	60	0	47	0	7	0	0	3	0	0	0	0	7	0	0	0	0	0	0	0	
Seke	15	14	106	0	103	0	9	0	0	6	0	0	0	0	8	7	0	0	0	0	0	0	
Mash East	**205**	**121**	**561**	**0**	**532**	**0**	**81**	**120**	**0**	**1145**	**0**	2	0	0	**42**	10	0	0	0	0	0	0	**59**
Bindura	19	18	146	0	106	0	29	33	0	216	0	0	0	0	16	1	0	0	0	0	0	3	
Centenary	12	12	6	0	16	0	7	16	0	25	0	0	0	0	0	0	0	0	0	0	0	0	
Guruve	20	20	70	0	119	0	7	0	0	94	0	0	0	0	5	5	0	0	0	0	0	189	
Mazowe	31	29	177	0	113	0	29	0	0	53	1	1	0	0	17	2	0	0	0	0	0	361	
Mt Darwin	19	18	82	0	107	0	13	101	0	566	2	0	0	0	3	6	0	0	0	0	0	38	
Rushinga	12	11	51	0	67	0	21	16	0	144	0	0	0	0	2	4	0	0	0	0	0	240	
Shamva	16	0	-	-	-	-	-	-	-	-	-	-	-	-	-	-	-	-	-	-	-	-	
Mbire	13	13	108	0	118	0	34	0	0	337	0	0	0	0	3	3	0	0	0	0	0	72	
Mash Central	**142**	**121**	**640**	**0**	**646**	**0**	**140**	**166**	**0**	**1435**	**3**	1	0	0	**46**	**21**	0	0	0	0	0	**903**	**85**
Binga	9	7	19	0	2	0	8	33	0	123	1	0	0	0	0	0	0	0	0	0	0	0	
Bubi	10	10	21	0	24	0	7	0	0	1	0	0	0	0	1	1	0	0	0	0	0	0	
Hwange	17	15	89	0	116	0	9	26	0	56	0	0	0	0	0	0	0	0	0	0	0	0	
Lupane	10	6	12	0	23	0	6	0	0	2	0	0	0	0	1	0	0	0	0	0	0	31	
Nkayi	12	11	30	0	48	0	5	0	0	0	0	0	0	0	4	2	0	0	0	0	0	0	
Tsholotsho	13	6	21	0	22	0	6	0	0	0	0	0	0	0	2	0	0	0	0	0	0	106	
Umguza	8	6	21	0	18	0	4	0	0	0	0	0	0	0	1	1	0	0	0	0	0	14	
Mat North	**79**	**61**	**213**	**0**	**253**	**0**	**45**	**59**	**0**	**182**	**1**	0	0	0	**9**	4	0	0	0	0	0	**151**	**77**
Chirumhanzu	18	17	25	0	34	0	4	0	0	0	0	0	0	0	6	0	0	0	0	0	0	0	
Gokwe North	18	10	36	0	33	0	2	4	0	12	0	0	0	0	6	0	0	0	0	0	0	0	
Gokwe South	26	18	48	0	115	0	11	0	0	4	0	0	0	0	11	2	0	0	0	0	0	33	
Gweru	20	20	44	0	43	0	16	0	0	2	0	0	0	0	10	0	0	0	0	0	0	10	**85**

This document is only for use of individuals or entity to whom it is addressed to. Quoting or reproducing it by retyping, photocopying, scanning or printing and distributing it through e-mail or otherwise to unauthorized recipient(s) without the consent of the Permanent Secretary for health and Child Welfare is STRICTLY prohibited.

WEEKLY DISEASE SURVEILLANCE TABLE FOR WEEK 7 ENDING 19-02-2012																							
	Expected	Submitted	Diarrhoea<5 Cases	Diarrhoea<5 Deaths	Diarrhoea>5 Cases	Diarrhoea>5 Deaths	Dysentery	C. Malaria <5cases	C. Malaria <5 deaths	C. Malaria >5cases	C. Malaria >5 deaths	Measles	AFP	NNT	Dog bites	Snake Bites	Rabies	Cholera	Anthrax	Typhoid	Plague	influenza	completeness
Kwekwe	31	23	80	0	101	0	26	0	0	1	0	0	0	0	14	5	0	0	0	0	0	17	
Mberengwa	34	31	57	0	86	0	25	0	0	7	0	0	0	0	6	0	0	0	0	0	0	66	
Shurungwi	20	20	20	0	40	0	7	0	0	0	0	0	0	0	3	0	0	0	0	0	0	0	
Zvishavane	15	14	76	0	59	0	15	0	0	1	0	0	0	0	4	0	0	0	0	0	0	0	
Gweru-city	7	7	96	0	23	0	4	0	0	1	0	0	0	0	3	0	0	0	0	0	0	1	
Midlands	**189**	**160**	**482**	**0**	**534**	**0**	**110**	**4**	**0**	**28**	**0**	0	0	0	63	7	0	0	0	0	0	**127**	
Buhera	29	9	39	0	24	0	4	4	0	15	0	1	0	0	3	0	0	0	0	0	0	157	
Chimanimani	21	21	93	0	124	0	23	169	0	690	0	0	0	0	9	1	0	0	0	0	0	52	
Chipinge	26	15	65	0	29	0	14	109	0	232	0	0	0	0	11	0	0	0	0	0	0	0	
Makoni	37	0	-	-	-	-	-	-	-	-	-	-	-	-	-	-	-	-	-	-	-	-	
Mutare	31	18	42	0	69	0	13	145	0	603	0	0	0	0	3	0	0	0	0	0	0	89	
Mutasa	37	37	98	0	164	0	12	145	0	507	0	0	0	0	7	1	0	0	0	0	0	532	
Nyanga	13	13	50	0	63	0	8	228	1	1353	0	0	0	0	1	0	0	0	0	0	0	32	
Mutare city	8	8	71	0	45	0	5	114	0	342	0	0	0	0	8	0	0	0	0	0	0	8	
Manicaland	**202**	**121**	**458**	**0**	**518**	**0**	**79**	**914**	**1**	**3742**	**0**	1	0	0	**42**	2	0	0	0	0	0	**713**	**60**
Chegutu	28	15	82	0	72	0	6	8	0	27	0	0	0	0	0	0	0	0	0	0	0	18	
Hurungwe	15	0	-	-	-	-	-	-	-	-	-	-	-	-	-	-	-	-	-	-	-	-	
Kariba	12	9	34	0	50	0	8	75	0	371	0	0	0	0	1	2	0	0	0	0	0	0	
Makonde	28	21	61	0	60	0	91	55	0	309	0	0	0	0	0	10	0	0	0	0	0	113	
mhondoro	18	14	24	0	40	0	1	1	0	4	0	0	0	0	9	0	0	0	0	0	0	324	
Sanyati	24	10	77	0	94	0	16	10	0	83	0	0	0	0	4	0	0	0	0	0	0	302	
Zvimba	24	6	42	0	143	0	3	14	0	55	0	0	0	0	0	0	0	0	0	0	0	0	
Mash West	**149**	**75**	**320**	**0**	**459**	**0**	**125**	**163**	**0**	**849**	**0**	0	0	0	**14**	**12**	0	0	0	0	0	**757**	**50**
Beit Bridge	12	12	88	0	80	0	3	1	0	11	0	0	0	0	3	0	0	0	0	0	0	0	
Bulilima	8	8	34	0	60	0	6	0	0	2	0	0	0	0	1	0	0	0	0	0	0	0	
Gwanda	12	12	43	0	50	0	1	0	0	3	0	0	0	0	6	0	0	0	0	0	0	0	
Insiza	10	6	8	0	11	0	1	0	0	0	0	0	0	0	1	0	0	0	0	0	0	0	
Matobo	12	9	21	0	25	0	9	0	0	1	0	0	0	0	2	0	0	0	0	0	0	0	
Mangwe	7	7	31	0	30	0	4	0	0	0	0	0	0	0	3	2	0	0	0	0	0	0	
Umzingwane	9	9	25	0	26	0	1	0	0	1	0	0	0	0	3	1	0	0	0	0	0	0	
Mat South	**70**	**63**	**250**	**0**	**282**	**0**	**25**	**1**	**0**	**18**	**0**	0	0	0	**19**	3	0	0	0	0	0	0	**90**
Bikita	25	25	78	0	78	0	21	0	0	0	0	0	0	0	15	0	0	0	0	0	0	78	
Chiredzi	22	13	66	0	52	0	11	22	0	58	0	0	0	0	2	4	0	0	0	0	0	24	**76**

This document is only for use of individuals or entity to whom it is addressed to. Quoting or reproducing it by retyping, photocopying, scanning or printing and distributing it through e-mail or otherwise to unauthorized recipient(s) without the consent of the Permanent Secretary for health and Child Welfare is STRICTLY prohibited.

WEEKLY DISEASE SURVEILLANCE TABLE FOR WEEK 7 ENDING 19-02-2012																							
	Expected	Submitted	Diarrhoea<5 Cases	Diarrhoea<5 Deaths	Diarrhoea>5 Cases	Diarrhoea>5 Deaths	Dysentery	C. Malaria <5cases	C. Malaria <5 deaths	C. Malaria >5cases	C. Malaria >5 deaths	Measles	AFP	NNT	Dog bites	Snake Bites	Rabies	Cholera	Anthrax	Typhoid	Plague	influenza	completeness
Chivi	19	19	60	0	62	0	17	2	0	18	0	0	0	0	4	0	0	0	0	0	0	10	
Gutu	28	11	39	0	62	0	0	1	0	58	0	0	0	0	4	0	0	0	0	0	0	0	
Masvingo	35	20	78	0	128	0	22	0	0	0	0	0	0	0	4	4	0	0	0	0	0	62	
Mwenezi	18	18	85	0	74	0	10	2	0	32	1	0	0	0	7	1	0	0	0	0	0	6	
Zaka	23	23	88	0	95	0	17	72	0	184	0	0	0	0	15	2	0	0	0	0	0	0	
Masvingo	**170**	**129**	**494**	**0**	**551**	**0**	**98**	**99**	**0**	**350**	**1**	0	0	0	**51**	**11**	0	0	0	0	0	**180**	
Byo-City/Hosp	23	23	51	0	48	0	11	1	0	0	0	0	0	0	5	0	0	0	0	0	0	0	**100**
Hre-City/Hosp	36	36	489	0	506	0	47	17	1	88	1	1	0	0	33	2	0	0	0	0	0	259	**100**
Chi-City/Hosp	8	7	106	1	113	0	0	1	0	3	0	0	0	0	5	5	0	0	0	0	0	1	**88**
Totals	**1273**	**917**	**4064**	**1**	**4442**	**0**	**761**	**1545**	**2**	**7840**	**6**	**5**	**0**	**0**	**329**	**77**	**0**	**0**	**0**	**0**	**0**	**3247**	**72**

O means no cases were reported
- means not reported

This document is only for use of individuals or entity to whom it is addressed to. Quoting or reproducing it by retyping, photocopying, scanning or printing and distributing it through e-mail or otherwise to unauthorized recipient(s) without the consent of the Permanent Secretary for health and Child Welfare is STRICTLY prohibited.